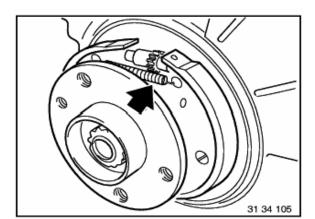
## Note:

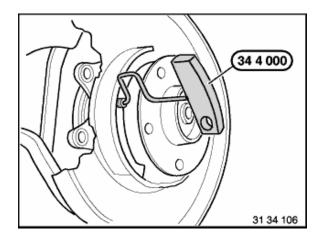
Remove rear brake disk, refer to 34 21 320 Installation: Adjust handbrake refer to 34 10 014



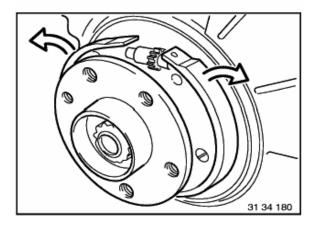
Disconnect return springs with brake spring pliers.

## Installation:

Check return springs, replacing if necessary.



Twist clamping pin through 90° with special tool 34 4 000 and disconnect.



Spread brake shoes apart at bottom and lift off in upwards direction.